

Para-, Dia - and Ferro- Magnetic substances with examples CLASS-XII

SUBJECT : PHYSICS CHAPTER NUMBER: 05 CHAPTER NAME : MAGNETISM AND MATTER

CHANGING YOUR TOMORROW

Website: www.odmegroup.org Email: info@odmps.org Toll Free: **1800 120 2316** Sishu Vihar, Infocity Road, Patia, Bhubaneswar- 751024

Magnetic Intensity or Magnetising force (H):

- i) Magnetic Intensity at a point is the force experienced by a north pole of unit pole strength placed at that point due to pole strength of the given magnet. $H = B / \mu$
- ii) It is also defined as the magnetomotive force per unit length.
- iii) It can also be defined as the degree or extent to which a magnetic field can magnetise a substance.
- iv) It can also be defined as the force experienced by a unit positive charge flowing with unit velocity in a direction normal to the magnetic field.
- v) Its SI unit is ampere-turns per linear metre.
- vi) Its cgs unit is oersted.

Magnetic Field Strength or Magnetic Field or Magnetic Induction or Magnetic Flux Density (B):

- i) Magnetic Flux Density is the number of magnetic lines of force passing normally through a unit area of a substance. $B = \mu H$
- ii) Its SI unit is weber-m⁻² or Tesla (T).
- iii) Its cgs unit is gauss.

1 gauss = 10^{-4} Tesla



Magnetic Flux (Φ):

- i) It is defined as the number of magnetic lines of force passing normally through a surface.
- ii) Its SI unit is weber.

Relation between B and H:

 $B = \mu H$ (where μ is the permeability of the medium)

Magnetic Permeability (µ):

It is the degree or extent to which magnetic lines of force can pass enter a substance.

```
Its SI unit is T m A<sup>-1</sup> or wb A<sup>-1</sup> m<sup>-1</sup> or H m<sup>-1</sup>
```

Relative Magnetic Permeability (µ_r):

It is the ratio of magnetic flux density in a material to that in vacuum.

It can also be defined as the ratio of absolute permeability of the material to that in vacuum.

 $\mu_r = B / B_0$ or $\mu_r = \mu / \mu_0$



Intensity of Magnetisation: (I):

- i) It is the degree to which a substance is magnetised when placed in a magnetic field.
- ii) It can also be defined as the magnetic dipole moment (M) acquired per unit volume of the substance (V).
- iii) It can also be defined as the pole strength (m) per unit cross-sectional area (A) of the substance.
- iv) I = M / V
- v) I = m(2I) / A(2I) = m / A
- vi) SI unit of Intensity of Magnetisation is A m⁻¹.

Magnetic Susceptibility (χ m):

- i) It is the property of the substance which shows how easily a substance can be magnetised.
- ii) It can also be defined as the ratio of intensity of magnetisation (I) in a substance to the magnetic intensity (H) applied to the substance.
- iii) $\chi_m = I / H$ Susceptibility has no unit.

Relation between Magnetic Permeability (μ_r) & Susceptibility (χ_m):



 $\mu_r = 1 + \chi_m$

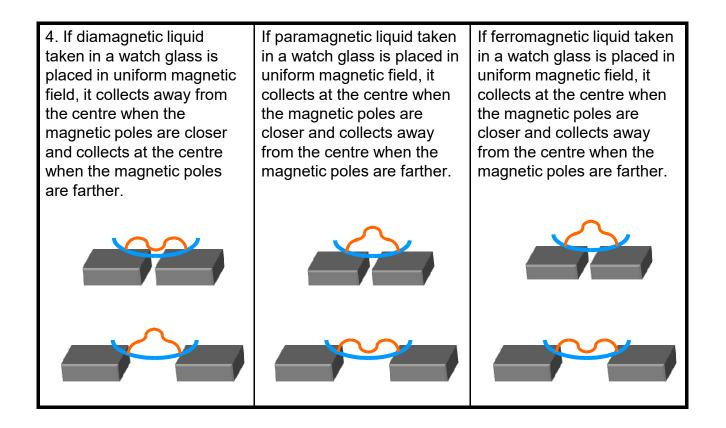
Comparison of Dia, Para and Ferro Magnetic materials:

DIA	PARA	FERRO
1. Diamagnetic substances are those substances which are feebly repelled by a magnet.	Paramagnetic substances are those substances which are feebly attracted by a magnet.	Ferromagnetic substances are those substances which are strongly attracted by a magnet.
Eg. Antimony, Bismuth, Copper, Gold, Silver, Quartz, Mercury, Alcohol, water, Hydrogen, Air, Argon, etc.	Eg. Aluminium, Chromium, Alkali and Alkaline earth metals, Platinum, Oxygen, etc.	Eg. Iron, Cobalt, Nickel, Gadolinium, Dysprosium, etc.
2. When placed in magnetic field, the lines of force tend to avoid the substance.	The lines of force prefer to pass through the substance rather than air.	The lines of force tend to crowd into the specimen.
N S	S N	



2. When placed in non- uniform magnetic field, it moves from stronger to weaker field (feeble repulsion).	When placed in non-uniform magnetic field, it moves from weaker to stronger field (feeble attraction).	When placed in non-uniform magnetic field, it moves from weaker to stronger field (strong attraction).
3. When a diamagnetic rod is freely suspended in a uniform magnetic field, it aligns itself in a direction perpendicular to the field.	When a paramagnetic rod is freely suspended in a uniform magnetic field, it aligns itself in a direction parallel to the field.	When a paramagnetic rod is freely suspended in a uniform magnetic field, it aligns itself in a direction parallel to the field very quickly.







5. When a diamagnetic substance is placed in a magnetic field, it is weakly magnetised in the direction opposite to the inducing field.	When a paramagnetic substance is placed in a magnetic field, it is weakly magnetised in the direction of the inducing field.	When a ferromagnetic substance is placed in a magnetic field, it is strongly magnetised in the direction of the inducing field.
6. Induced Dipole Moment (M) is a small – ve value.	Induced Dipole Moment (M) is a small + ve value.	Induced Dipole Moment (M) is a large + ve value.
7. Intensity of Magnetisation (I) has a small – ve value.	Intensity of Magnetisation (I) has a small + ve value.	Intensity of Magnetisation (I) has a large + ve value.
8. Magnetic permeability μ is always less than unity.	Magnetic permeability µ is more than unity.	Magnetic permeability µ is large i.e. much more than unity.



9. Magnetic susceptibility $\chi_{\rm m}$ has a small – ve value.	Magnetic susceptibility χ_m has a small + ve value.	Magnetic susceptibility χ_m has a large + ve value.
10. They do not obey Curie's Law. i.e. their properties do not change with temperature.	They obey Curie's Law. They lose their magnetic properties with rise in temperature.	They obey Curie's Law. At a certain temperature called Curie Point, they lose ferromagnetic properties and behave like paramagnetic substances.

Curie's Law:

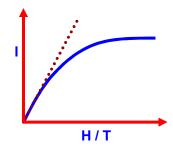
Magnetic susceptibility of a material varies inversely with the absolute temperature.

```
lαH/T or I/Hα1/T
```

χ_m α 1 / Τ

 $\chi_{\rm m} = C / T$ (where C is Curie constant)

Curie temperature for iron is 1000 K, for cobalt 1400 K and for nickel 600 K.





Hysteresis Loop or Magnetisation Curve:

Intensity of Magnetisation (I) increases with increase in Magnetising Force (H) initially through OA and reaches saturation at A.

When H is decreased, I decreases but it does not come to zero at H = 0.

The residual magnetism (I) set up in the material represented by OB is called Retentivity.

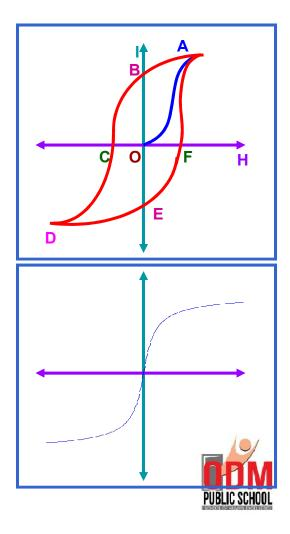
To bring I to zero (to demagnetise completely), opposite (negative) magnetising force is applied. This magetising force represented by OC is called coercivity.

After reaching the saturation level D, when the magnetising force is reversed, the curve closes to the point A completing a cycle.

The loop ABCDEFA is called Hysteresis Loop.

The area of the loop gives the loss of energy due to the cycle of magnetisation and demagnetisation and is dissipated in the form of heat.

The material (like iron) having thin loop is used for making temporary magnets and that with thick loop (like steel) is used for permanent magnets.



THANKING YOU ODM EDUCATIONAL GROUP

