

Temperature Dependence of Resistance CLASS-XII

SUBJECT: PHYSICS

CHAPTER NUMBER: 03

CHAPTER NAME: CURRENT ELECTRICITY

CHANGING YOUR TOMORROW

Website: www.odmegroup.org

Email: info@odmps.org

Toll Free: **1800 120 2316**

Sishu Vihar, Infocity Road, Patia, Bhubaneswar- 751024

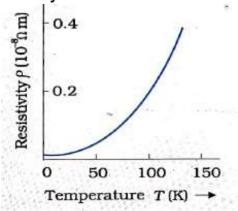
Temperature dependence of resistance

(i) For conductors:

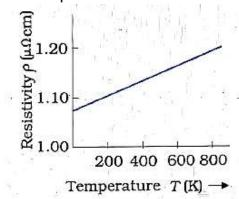
As per drift speed concept the resistivity of a conductor is given by

$$\rho = \frac{m}{ne^2\tau}$$

As temperature increases the average relaxation time of free electrons decreases. So resistivity and hence the resistance of a conductor increases with the rise in temperature. Hence the conductivity of the conductor decreases with rising in temperature.



For metals (like copper)



For Alloys (like nichrome)



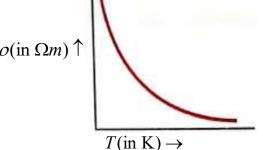
Temperature dependence of resistance

(ii) For semiconductors:

As per the drift speed concept, the resistivity of a conductor is given by

$$\rho = \frac{m}{ne^2\tau}$$

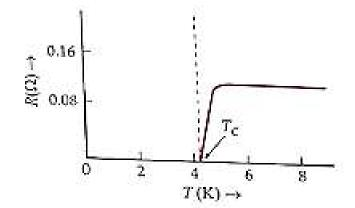
As temperature increases the average relaxation time of free electrons decreases. But for semiconductors no. the density of free electrons increases with the rise in temperature in such a way that the product increases. So resistivity and hence the resistance of the conductor decreases with rising in temperature. Hence the conductivity of the conductor increases with the rise in temperature.





Temperature dependence of resistance

- (iii) For insulators: For insulators, the resistivity decreases with rise in temperature.
- **(iv) Superconductor:** There exist some materials whose resistivity decreases on lowering the temperature and below a temperature called the critical temperature the resistivity becomes 0. This property is called superconductivity.





Temperature coefficient of resistance

The resistance of a conductor varies with temperature. If R_0 and R_t are the resistances of a conductor at 0° C and t° C respectively, then we have

$$R_t - R_0 = \alpha R_0 t$$



Temperature coefficient of resistance

The resistance of a conductor varies with temperature. If R₀ and R_t are the resistances of a conductor at 0°C and t°C respectively, then.

$$R_t = R_0 (1 + \alpha t) = R_0 + R_0 \alpha t$$

$$\Rightarrow R_t - R_0 = \alpha R_0 t$$
 i.e. $\Delta R = \alpha R_0 t \Rightarrow \alpha = \frac{\Delta R}{R_0 t}$

Hence temperature coefficient of resistance is defined as the change in resistance per unit original resistance at 0°C per unit degree Celsius rise in temperature.

Unit of the temperature coefficient of resistance is K^{-1} or ${}^{0}\,C^{-1}$

If R_1 and R_2 are the resistances of a conductor at temperatures T_1 and T_2 respectively (with $T_2 > T_1$), then $R_2 = R_1\{1 + \alpha(T_2 - T_1)\}$



Question: An electric toaster uses nichrome for its heating element. When a negligibly small current passes through it, its resistance at room temperature is found to be 75.3Ω . When the toaster is connected to a 230 V source, then-current settles after a few seconds to a steady value of 2.68A. What is the steady temperature of the nichrome element? ($\alpha = 1.70 \times 10^{-4} \, ^{0}C^{-1}$)



Question: An electric toaster uses nichrome for its heating element. When a negligibly small current passes through it, its resistance at room temperature is found to be 75.3 Ω . When the toaster is connected to a 230 V source, then-current settles after a few seconds to a steady value of 2.68A. What is the steady temperature of the nichrome element? ($\alpha = 1.70 \times 10^{-4} \, ^{0}C^{-1}$)

Solution:

At,
$$T_1 = 27^{\circ}C$$
, $R_1 = 75.3\Omega$

At temperature, T_2 , $R_2 = \frac{230}{2.68}\Omega = 85.8\Omega$

As
$$\frac{R_2 - R_1}{R_1 (T_2 - T_1)} = \alpha \qquad \Rightarrow T_2 - T_1 = \frac{R_2 - R_1}{\alpha R_1} = \frac{85.8 - 75.3}{1.7 \times 10^{-4} \times 75.3} \, {}^{0}C = 820 \, {}^{0}C$$
$$\Rightarrow T_2 = T_1 + 820^{0}C = 847^{0}C$$



Question: The resistance of the platinum wire of a platinum resistance thermometer at the ice point 5Ω and at a steam point is 5.39Ω . When the thermometer is inserted into a hot bath, the resistance of the platinum wire is $5.795\ \Omega$. Calculate the temperature of the bath.



Question: The resistance of the platinum wire of a platinum resistance thermometer at the ice point 5Ω is and at a steam point is 5.39Ω . When the thermometer is inserted into a hot bath, the resistance of the platinum wire is $5.795\ \Omega$. Calculate the temperature of the bath.

Solution: As
$$R_{100^0C} - R_{0^0C} = \alpha R_{0^0C} (100^0C - 0^0C) \Rightarrow \alpha = \frac{R_{100^0C} - R_{0^0C}}{R_{0^0C} (100^0C - 0^0C)} = \frac{R_{100^0C} - R_{0^0C}}{R_{0^0C} (100^0C)}$$

At any temperature T, $R_T - R_{0^0C} = \alpha R_{0^0C} (T^0C - 0^0C)$]

$$\Rightarrow T = \frac{R_T - R_{0^0 C}}{\alpha R_{0^0 C}} = \frac{1}{\alpha} \times \frac{R_T - R_{0^0 C}}{R_{0^0 C}} = \frac{100^0 C \times R_{0^0 C}}{R_{100^0 C} - R_{0^0 C}} \times \frac{R_T - R_{0^0 C}}{R_{0^0 C}} = \frac{100^0 C (R_T - R_{0^0 C})}{R_{100^0 C} - R_{0^0 C}}$$

$$\Rightarrow T = \frac{100^{0}C(5.795 - 5)}{5.39 - 5} = \frac{100^{0}C(0.795)}{0.39} = 203.8^{0}C$$



Question: Choose the correct alternative:

- (a) Alloys of metals usually have (greater/less) resistivity than that of their constituent metals.
- (b) Alloys usually have much (lower/higher) temperature coefficients of resistance than pure metals.
- (c) The resistivity of the alloy manganin (is nearly independent of increases rapidly with) increases in temperature.
- (d) The resistivity of a typical insulator (e.g., amber) is greater than that of a metal by a factor of the order of $(10^{22}/10^{23})$.

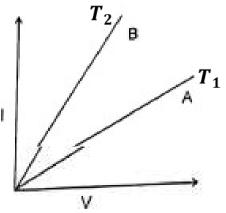


Question: Choose the correct alternative:

- (a) Alloys of metals usually have (greater/less) resistivity than that of their constituent metals.
- (b) Alloys usually have much (lower/higher) temperature coefficients of resistance than pure metals.
- (c) The resistivity of the alloy manganin (is nearly independent of increases rapidly with) increases in temperature.
- (d) The resistivity of a typical insulator (e.g., amber) is greater than that of a metal by a factor of the order of $(10^{22}/10^{23})$.



Question: The figure shows $I \sim V$ graphs A and B for a conductor at temperatures T_1 and T_2 respectively. Which is greater out of T_1 and T_2 ? Why?

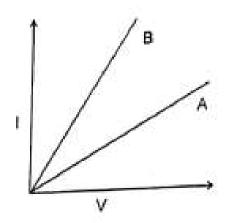




Question: The figure shows $I \sim V$ graphs A and B for a conductor at temperatures T_1 and T_2 respectively. Which is greater out of T_1 and T_2 ? Why?

Solution: From the figure, $R_A > R_B$

Since resistance is higher at a higher temperature. Hence $T_1 > T_2$.





HOME ASSIGNMENT

- 1. How is the drift velocity in a conductor affected with the rise in temperature?
- 2. Show on a plot, variation of resistivity of
 - a) A conductor and
 - b) A typical semiconductor as a function of temperature
- 3. Using the expression for the resistivity in terms of number density and relaxation time between the collision, explain how resistivity in the case of a conductor increases while it decreases in a semiconductor, with the rise of temperature.
- 4. Two materials Si and Cu, are cooled from 300K to 60K. What will be the effect on their resistivity?



THANKING YOU ODM EDUCATIONAL GROUP

