

NETWORKING CONCEPT

Class VIII , Ch-1 PERIOD-2

CHANGING YOUR TOMORROW

Website: www.odmegroup.org

Email: info@odmps.org

Toll Free: **1800 120 2316**



TYPES OF NETWORK

There are 4 types of network used world wide

- PAN (PERSONAL AREA NETWORK)
- LAN (LOCAL AREA NETWORK)
- MAN (METRO AREA NETWORK)
- WAN (WIDE AREA NETWORK)

CHANGING YOUR TOMORROW

Website: www.odmegroup.org

Email: info@odmps.org

Toll Free: **1800 120 2316**



PAN

- Pan is computer network that is mainly created for an individual person. It is used for communication among devices, such as laptops, mobiles, phones, smart tv etc.
- PAN can either be wired or wireless.it covers a range less than 10 meters(30 feet).

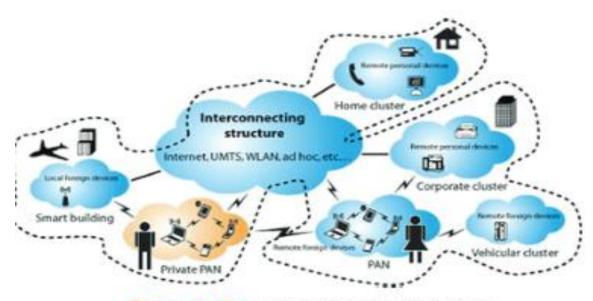


Figure 1.2: Personal Area Network

CHANGING YOUR TOMORROW

Website: www.odmegroup.org

Email: info@odmps.org

Toll Free: **1800 120 2316**



LAN

 In LAN two or more computers and peripheral devices are connected within a small area such as room, offices, building, or a campus.

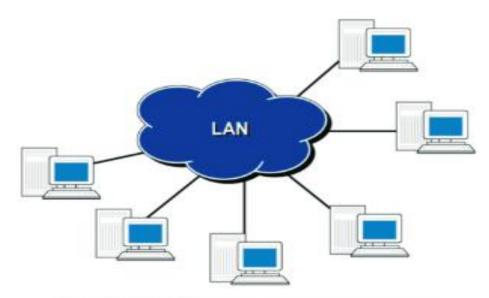


Figure 1.3: Local Area Network
CHANGING YOUR TOMORROW

Website: www.odmegroup.org

Email: info@odmps.org

Toll Free: **1800 120 2316**



MAN

MAN is a large network than LAN. It is spread across a city. Since it covers a city, it
is called metropolitan. Most common example is city cable.

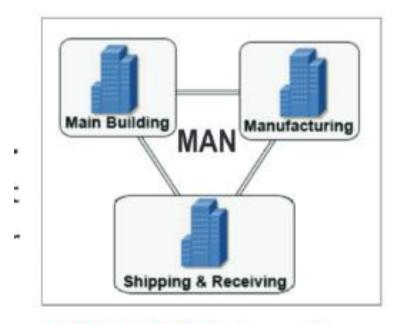


Figure 1.4: Metropolitan
Area Network
CHANGING YOUR TOMORROW

Website: www.odmegroup.org

Email: info@odmps.org

Toll Free: **1800 120 2316**



WAN

- it connect two or more computers located at distance places like city or country.
- For example Telecommunication system of a country, Banking system, MNC banking system etc

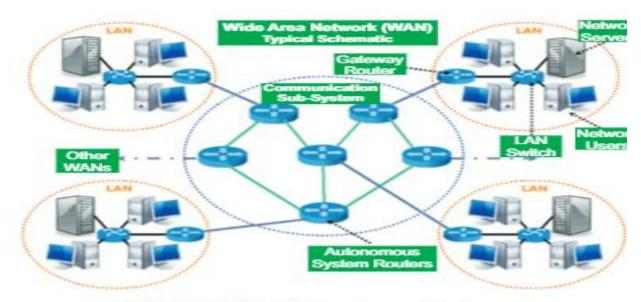


Figure 1.5: Wide Area Network

CHANGING YOUR TOMORROW

Website: www.odmegroup.org

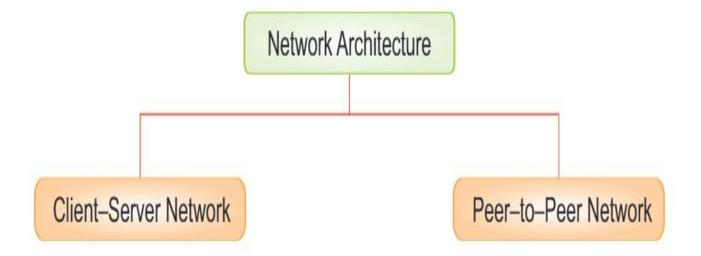
Email: info@odmps.org

Toll Free: **1800 120 2316**



NETWORKING ARCHITECTURE

Network architecture is an overall design of a computer network that describes how a computer network is configured and what strategies are being used in it. Network Architecture are mainly of following two types:



CHANGING YOUR TOMORROW

Website: www.odmegroup.org

Email: info@odmps.org

Toll Free: **1800 120 2316**



CLIENT-SERVER NETWORK

It is a network, where several computers called **clients** or **workstations** are connected to the main computer called the **server**.

A **server** is a computer that provides services to clients and controls access to hardware, software, and other resources. **Clients** are the computers that request services, like data retrieval, storage, etc., from the server.

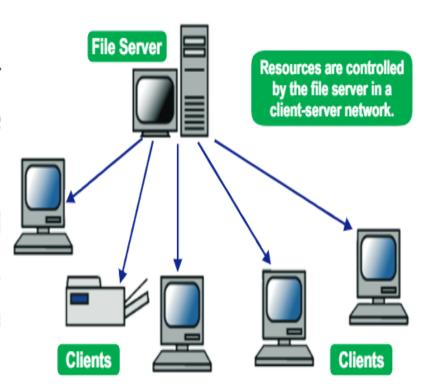


Figure 1.6: Client-Server Architecture

CHANGING YOUR TOMORROW

Website: www.odmegroup.org

Email: info@odmps.org

Toll Free: **1800 120 2316**



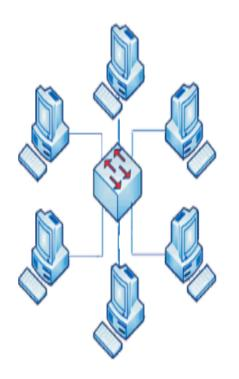


Figure 1.7: Peer-to-Peer Network

rigure no onent-ourter Arenitecture

PEER-TO-PEER NETWORK

Peer-to-Peer is a network where a few computers having equal capacity and capabilities are connected together to use the resources available on the network. In peer-to-peer network, there is no central server, instead each computer can act as a server as well as a client.

CHANGING YOUR TOMORROW

Website: www.odmegroup.org

Email: info@odmps.org

Toll Free: **1800 120 2316**



NETWORK TOPOLOGY

NETWORK TOPOLOGIES

Network topology refers to the layout in which various components of a network, like nodes, links, peripherals, etc. are connected and communicate with each other. Topology can either be physical or logical. Physical topology is the physical layout of nodes, workstations, and cables in the network, whereas logical topology is the way how information flows between different components.

Network topologies are categorised into the following basic types:

CHANGING YOUR TOMORROW

Website: www.odmegroup.org

Email: info@odmps.org

Toll Free: **1800 120 2316**



POINT-TO-POINT

Point-to-point topology is the simplest form of network structure in which two nodes are directly connected with each other. This type of network is more suitable for small areas where computers are in close proximity. This technology provides a faster and reliable connection.



Figure 1.8: Point to Point Topology

CHANGING YOUR TOMORROW

Website: www.odmegroup.org

Email: info@odmps.org

Toll Free: **1800 120 2316**



BUS TOPOLOGY

- This topology uses a single communication line or main cable to which all the nodes are connected.
- This cable act as a backbone for the for the network.
- One disadvantage is if the main cable falls, the entire networks became unstable.

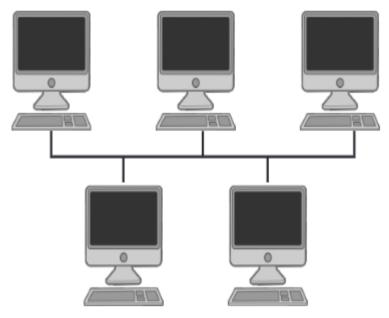


Figure 1.9: Bus Topology

CHANGING YOUR TOMORROW

Website: www.odmegroup.org

Email: info@odmps.org

Toll Free: **1800 120 2316**



STAR TOPOLOGY

- In star topology each computer is connected to a central computer using point to point connection.
- The central computer act as a Hub.
- If any one computer in the network falls, the other connections remain intact.
- But if central Hub falls then the entire network goes down.

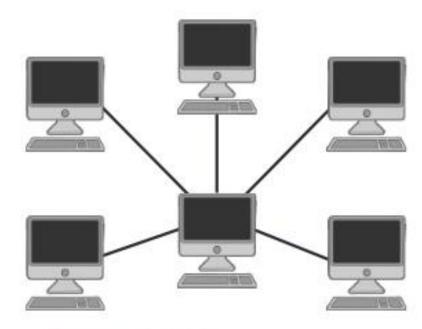


Figure 1.10: Star Topology

CHANGING YOUR TOMORROW

Website: www.odmegroup.org

Email: info@odmps.org

Toll Free: **1800 120 2316**



RING TOPOLOGY

- All nodes in the network are connected in a circular manner.
- The main disadvantages of this topology is that if one workstation goes down, then the entire networks gets affected.

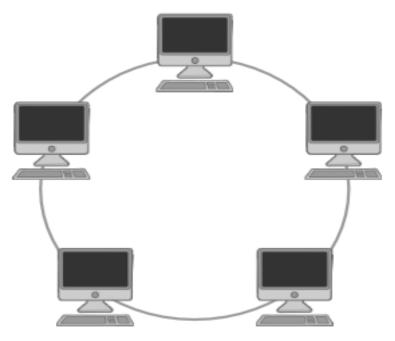


Figure 1.11: Ring Topology

CHANGING YOUR TOMORROW

Website: www.odmegroup.org

Email: info@odmps.org

Toll Free: **1800 120 2316**



TREE TOPOLOGY

• In this tree topology, the expansion of network is passible and easy but maintenance is difficult.

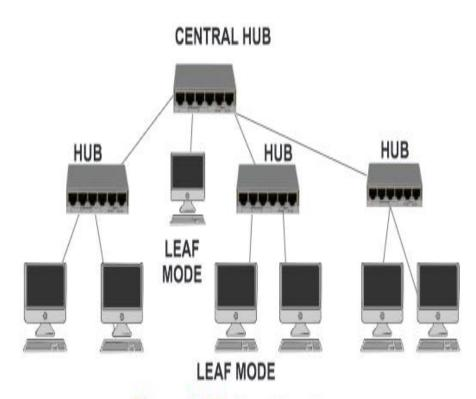


Figure 1.12: Tree Topology

CHANGING YOUR TOMORROW

Website: www.odmegroup.org

Email: info@odmps.org

Toll Free: **1800 120 2316**



- In mesh topology, each node is connected to every other node in the network.
- It is commonly used in wireless network.
- It is expensive as compared to other network.

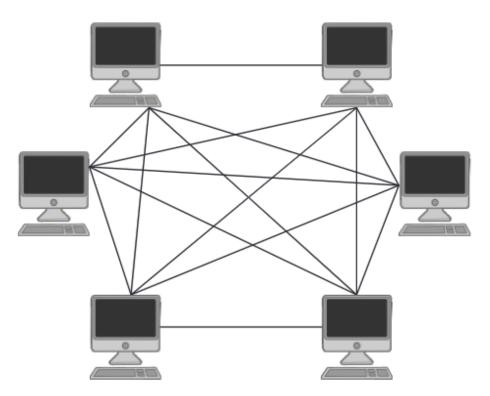


Figure 1.13: Mesh Topology

CHANGING YOUR TOMORROW

Website: www.odmegroup.org Email: info@odmps.org Toll Free: **1800 120 2316**



Recap

- LAN is local area network used to connect computers within a small geographical area like one or two room or buildings, or Campus.
- ➤ PAN is the personal area network used to connect multiple device within a house to connect tv, iPod, laptop, mobile etc.
- MAN is metropolitan area network which connect devices with in a city for example city cable.
- ➤ WAN is the Wide area network which connect computers with a country or world for example telecommunication system of a country, ATMs of MNCs etc.
- Topology is the physical layouts of computers.
- > The various topologies are Ring BUS Mess Tree Ring etc

Website: www.odmegroup.org

Email: info@odmps.org

Toll Free: **1800 120 2316**



Home Assignment

Question 2,3,4,5(Page 17,18)

CHANGING YOUR TOMORROW

Website: www.odmegroup.org Email: info@odmps.org Toll Free: **1800 120 2316**



THANKING YOU ODM EDUCATIONAL GROUP



CHANGING YOUR TOMORROW

Website: www.odmegroup.org

Email: info@odmps.org

Toll Free: **1800 120 2316**