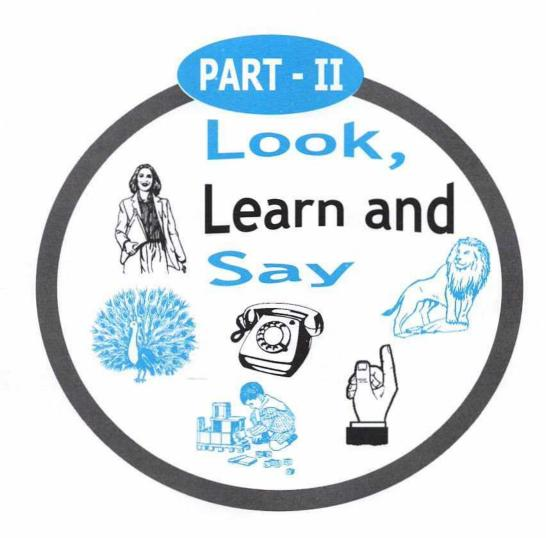


## SKILL-BASED CONVERSATION



Compiled by : Dr. S. Minaketan Mrs. Indumati Ray Mrs. Sumita Biswas O.D.M. Public School, Bhubaneswar —





### Note from the Publisher.....

"Look, Learn & Say - Volume - 2" has taken an innovative step by developing as curriculum for Pre-School students. As it is well-known, the Pre-School provides a learning experience for young children, which promotes the development of the child.

The curriculum has been designed so as to help children grow physically, socially, emotionally and intellectually.

Learning by doing and playing methods are in fact unanimously recognised for the teachers to help the children learn and grow.

The world around the children provides a wealth of fascinating things. Children have a rudimentary knowledge of all the facts. But there is no contact with what they know and they are still curious to know much more.

Each volume of this book for you provides information of a wide range of topics around them to learn the new language.

"Look, Learn & Say Volume - 2" is of three stages of learning English language to develop the skills such as reading, listening and speaking.

Published by : INSTITUTE OF HEALTH & EDUCATION (Value Education Resource Centre) Sishu Vihar, P.O.- KIIT, Bhubaneswar- 751 024, Odisha Tel. : 0674-2302816 / Telefax. : 0674-2744116 E-mail : childcareodm@yahoo.com Website : www.odmchildcare.org





Late K. C. Das, M.A. (WIS) Former Secretary Kriya Yoga Foundation Trust Director, Prabhujee Eng. Med. School

VS.S. Nagar, Bhubaneswar - 07 Phone : 0674 - 2581599 **Residence :** 

35, Rasulgarh New Colony Bhubaneswar - 10 Phone : 0674 - 2580592

# Foreward

I have gone through the materials of the book entitled "Look, Learn & Say, Part - II" developed by Dr. Minaketan, & Mrs. Sumita, for the Pre-School children and it seems to me the materials will be very useful for activising the teaching-learning process. The picture-illustrations are very appropriate for the youngsters to form the right visual image. The activities shown in the pictures are related to the word-expressions. The writers have evinced keen interest in producing the materials quite appropriate to the time.

I personally wish the venture a unique success.

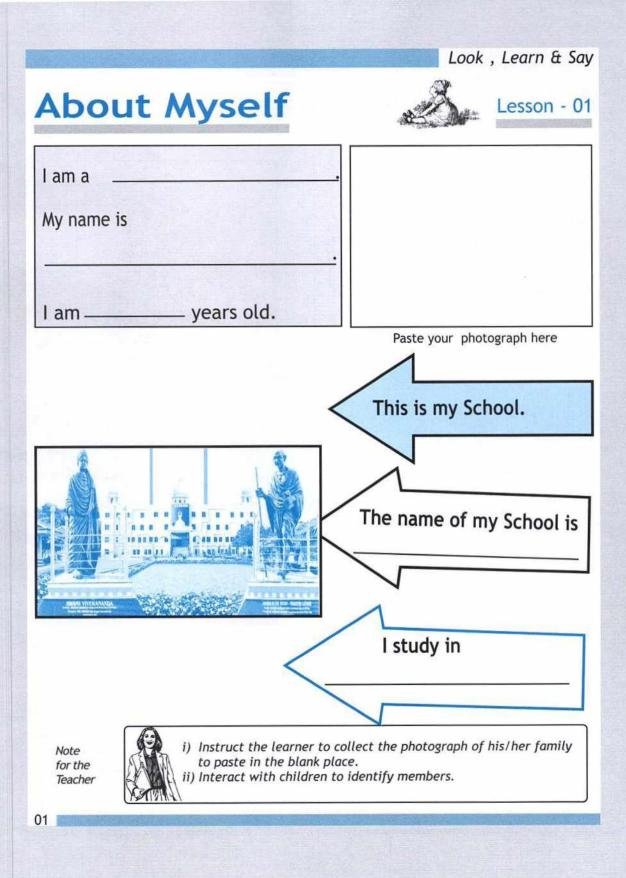
K. C. Das








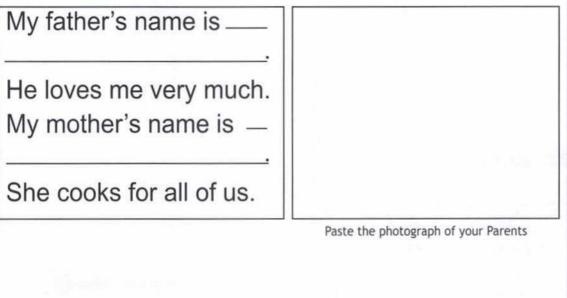
Topics	Lesson	Page No.
About Myself	01	01
I Can Speak	02	02
My Family	03	03 - 04
My School	04	05
Colour	05	06
Parts of the Body	06	07 - 08
Action Words	07	09 - 10
Thank You	08	11
My Clothes	09	12
Excuse Me	10	13
I am Sorry	11	14
Colours	12	15
Helping Line for the Teacher / Parent		16 - 18











My sister's name is

My brother's name is \_\_\_\_

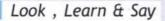
We play in the Park.

Paste the photograph of your brother & sister.

Note for the Teacher



Interact with the children. Ask questions relating to the pictures.



Lesson - 04






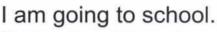
I am a student.



I am studying in U.K.G.



My teacher is teaching me.





The name of my School is O.D.M. Public School.

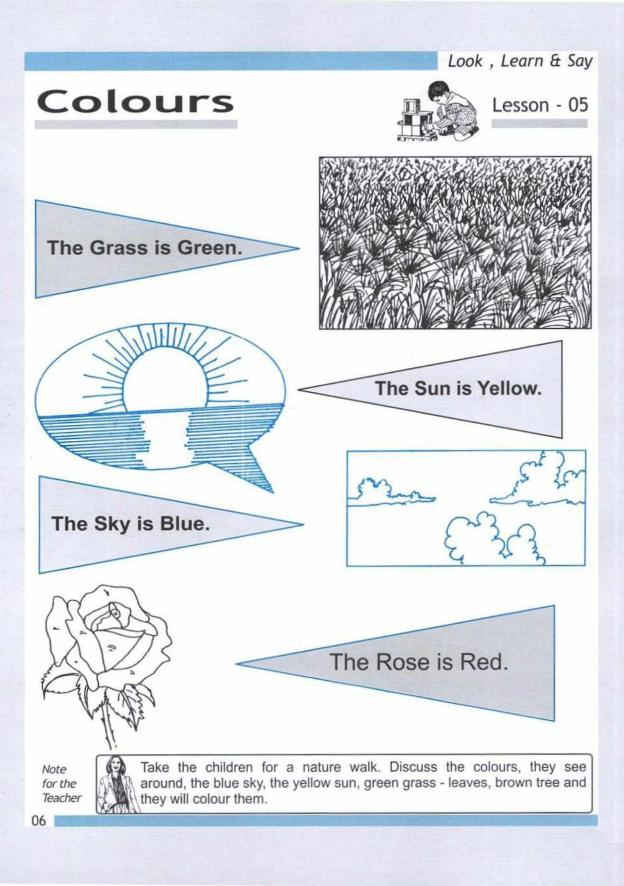


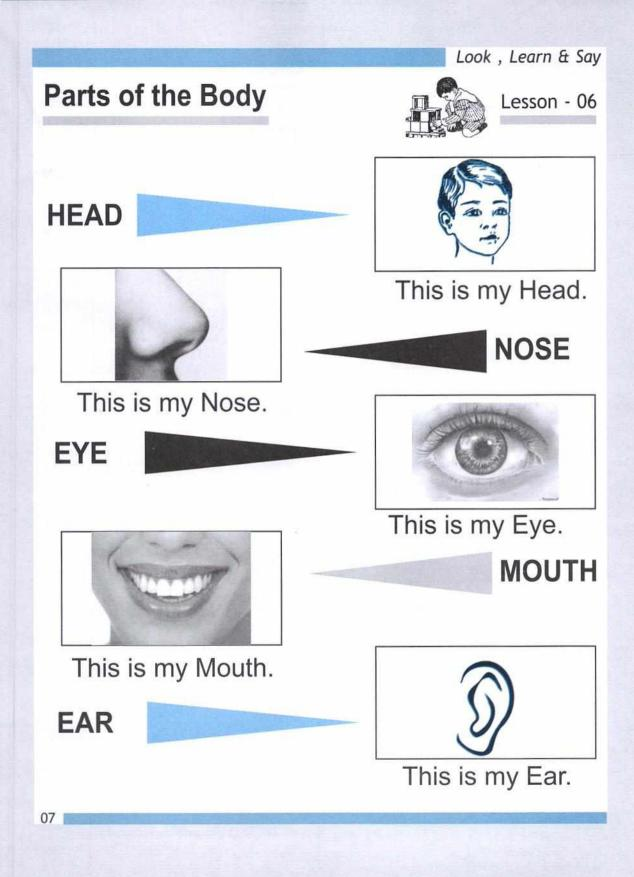
I am playing in the school playground.

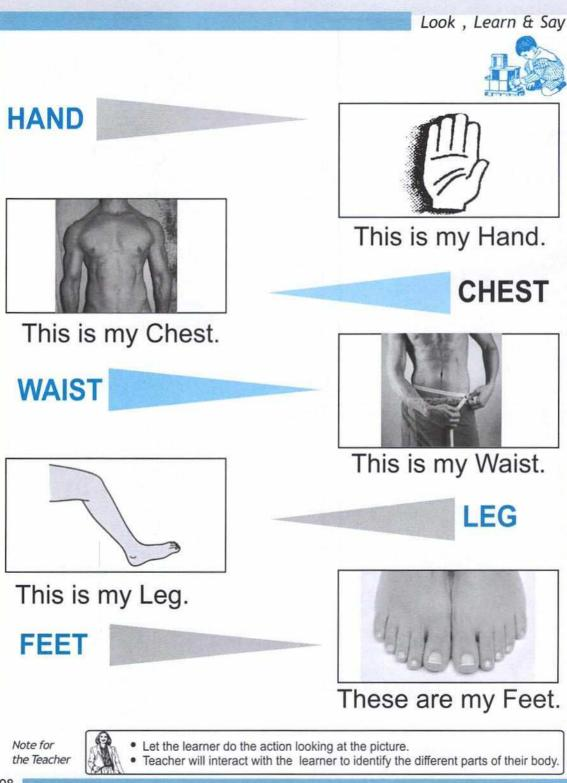
Note for the Teacher





Ask the children to talk more about their school, teachers, classmates, etc. and why they like their school.








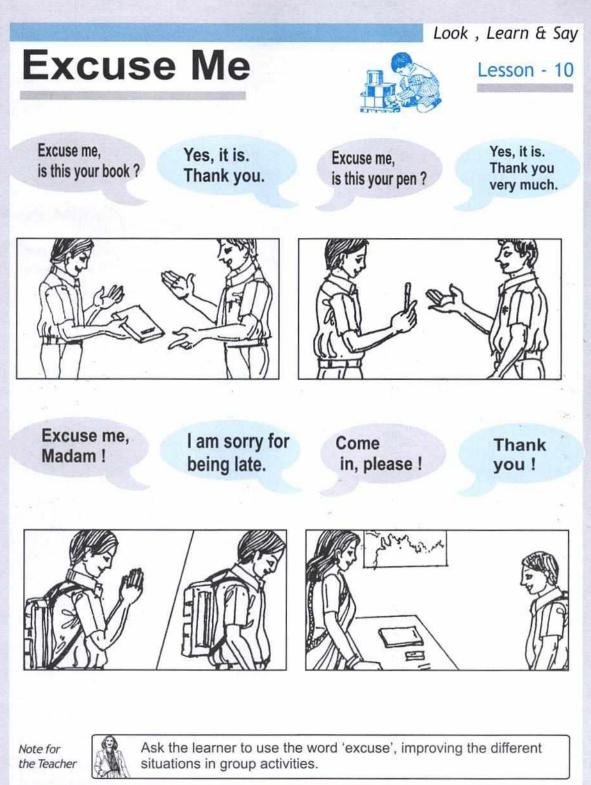





10











This is Shanta Claus. Colour it and tell the different parts of the body.

# HELPING LINE FOR THE TEACHER / PARENT :

#### LESSON - 01

16

01.	What is this ? This is my photograph.
02.	What is your name ? My name is
03.	Who are you ? I am a boy / girl.
04.	How old are you ? I am years old.
05.	Whose school is this ? This is my school.
06.	What is the name of your school ? The name of my school is O.D.M. Public School.
07.	Which class do you study ? I study in
LESS	SON - 02
01.	What is Ravi doing ? Ravi is speaking on phone.
02.	What is he saying ? He is saying, "Hello, I am Ravi".
03.	Whom is Ravi talking to ? Ravi is talking to Mala.

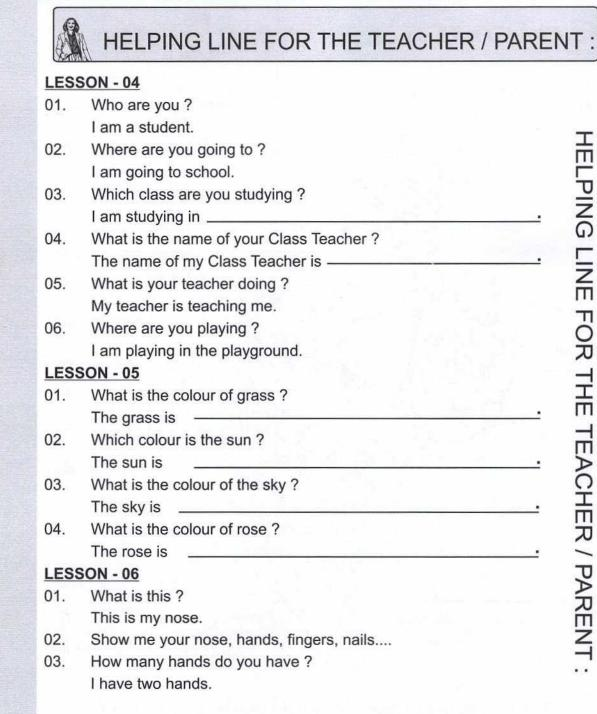
HELPING LINE FOR THE TEACHER / PARENT :



CON

HELPING LINE FOR THE TEACHER / PARENT :

LES	SON - 03		
01.	Whose family is this ?		
	This is my family.		I
02.	Where do you live ?		HELPING LINE
	We live in Bhubaneswar.		<u>ط</u>
03.	Who are staying with you ?		Ē
	My father, mother, brother and sister are staying with me.		G
04.	Whose house is that ?		
	That is our house.		Ī
05.	What is next to your house ?		
	There is a park next to my house.		FOR
06.	Whom do you play with ?		Ц Д
	I play with my friends, Muna & Rina.		
07.	What is your Father's name ?		THE
	My Father's name is	<u> </u>	П
08.	Does he love you ?		<b>TEACHER / PARENT</b>
	Yes, he loves me very much.		$\geq$
09.	What is your mother's name ?		<u><u></u><u></u><u></u><u></u><u></u></u>
	My mother's name is	<u> </u>	一十
10.	Who cooks for you ?		ג
	My mother cooks for me.		~
11.	What is your sister's name ?		PA
	My sister's name is	-	R
12.	What is your brother's name ?		Щ
	My brother's name is	<u> </u>	4
13.	Where do you play ?		
	We play in the park.		



Teacher will do the action, the children will be asked to do and say.

18