

SESSION : 6 CLASS : I SUBJECT : MATHEMATICS CHAPTER NUMBER:6 CHAPTER NAME :ADDITION SUBTOPIC : 6.5 ADDITION OF TWO 2-DIGIT NUMBERS (WITH CARRY OVER)

CHANGING YOUR TOMORROW

Website: www.odmegroup.org Email: info@odmps.org Toll Free: **1800 120 2316** Sishu Vihar, Infocity Road, Patia, Bhubaneswar- 751024

LEARNING OBJECTIVE :

Learners will be able to know how to add 2-digit numbers withcarry over by using different methods.



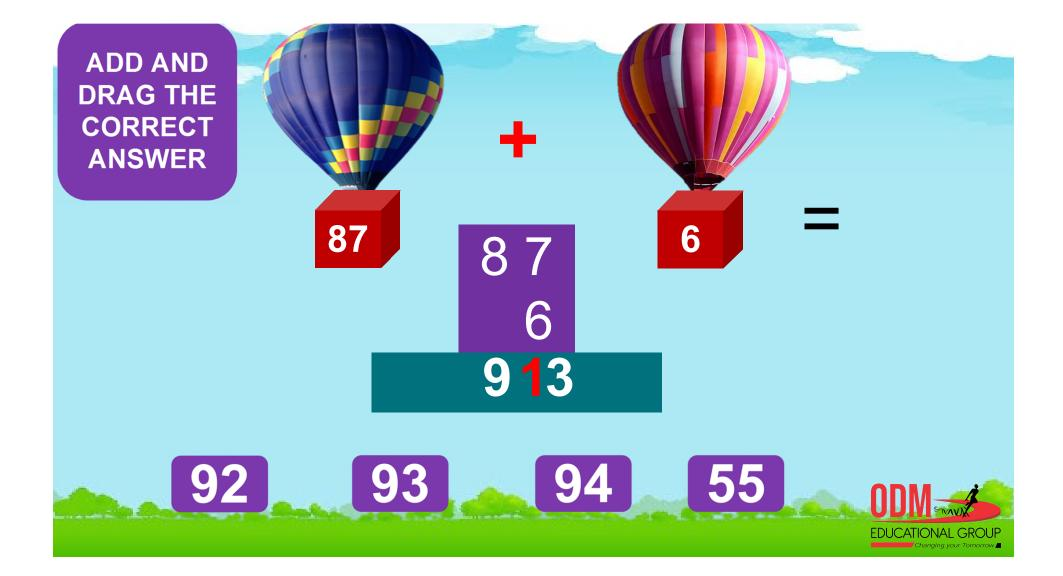
LET'S HAVE A QUICK RECAP



KEY WORDS FOR ADDITION



ADDITION OF A 1-DIGIT AND A 2-DIGIT NUMBER ТО **(**)) $\overline{}$ 85 911 91 Answer: EDUCATIONAL



ADDITION OF TWO 2-DIGIT NUMBERS (WITH CARRY OVER)

8

7

5

1

2

7

Add 48 and 27

Step 1 add the ones place digits

Step 2 get the sum and write in ones column

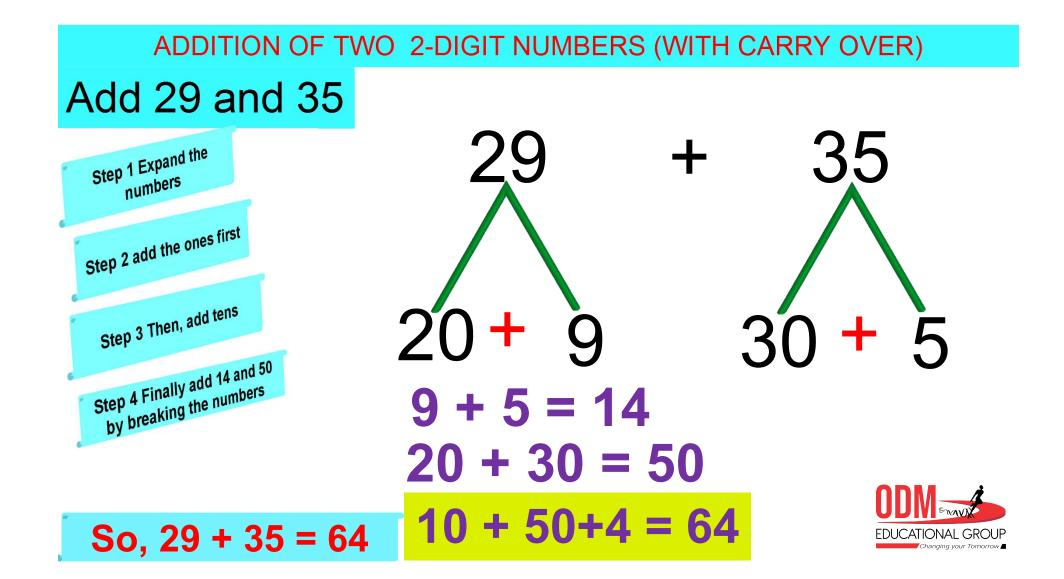
Step 3 keep 5 ones in ones column and carry over one ten to tens column

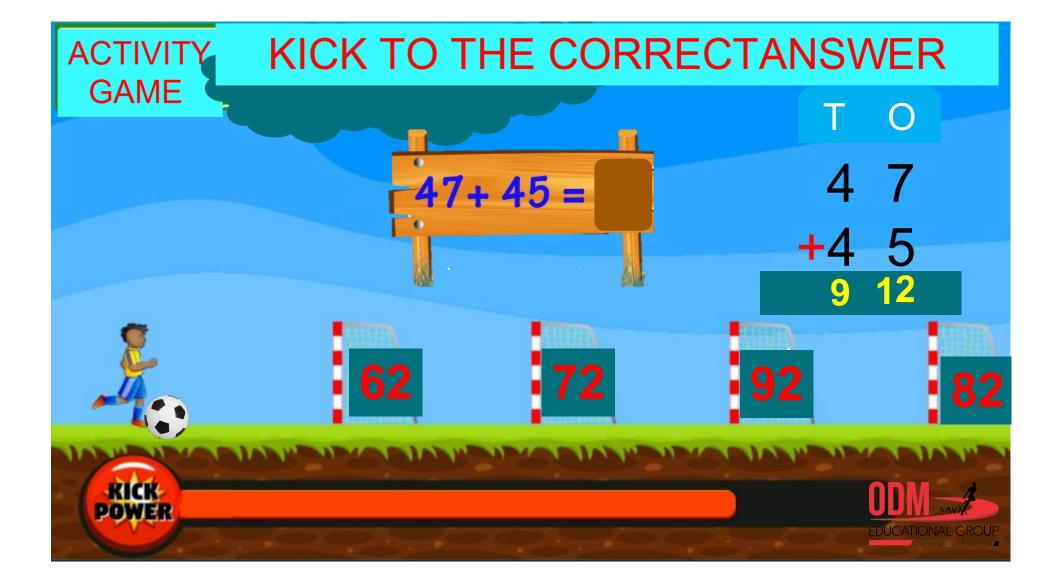
Step 4 Now add tens column digits including the number carried over

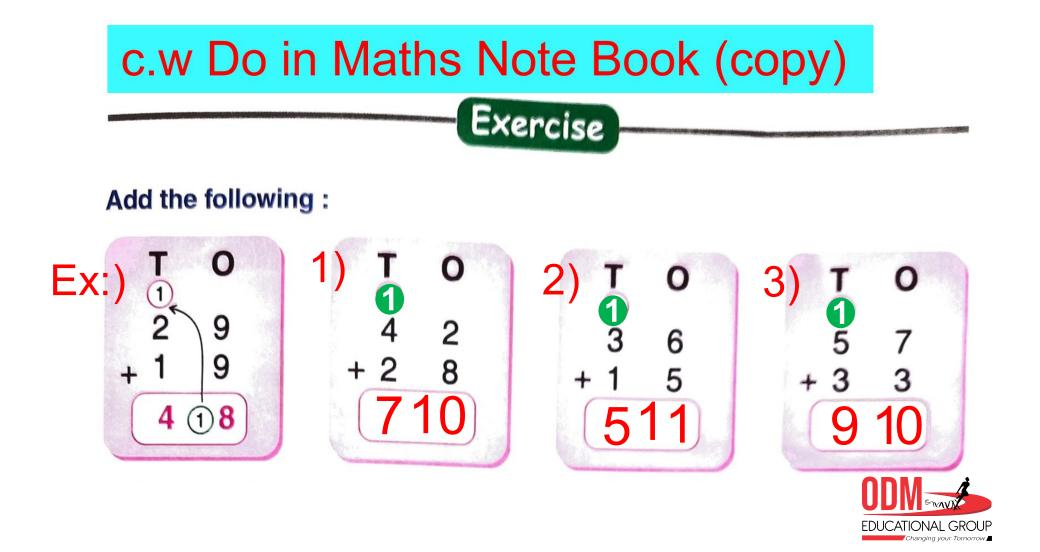
So, 48 + 27 = 75

EDUCATIONAL GROUP

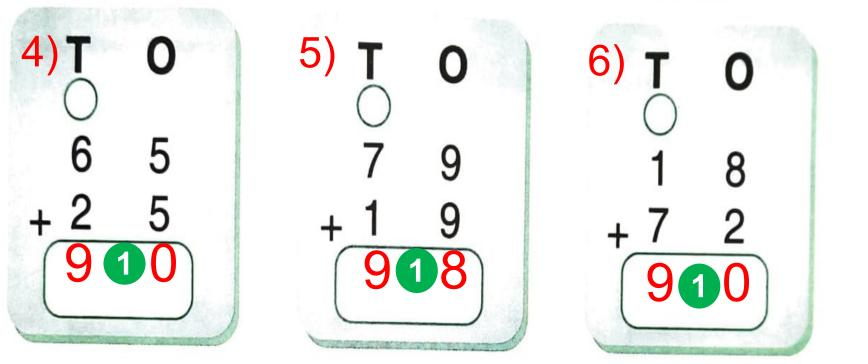
15







c.w Do in Maths Note Book (copy)





SUB	HOME ASSIGNMENT
Mathematics	Practice book page 53 (Any 5 sums)



LEARNING OUTCOME :

The learners are now able to add different 2- digit numbers by using different methods.



THANKING YOU ODM EDUCATIONAL GROUP

