

SESSION : 4 CLASS : IV

SUBJECT: MATHEMATICS

CHAPTER NUMBER: 16

CHAPTER NAME : MONEY

SUBTOPIC : SUBTRACTION OF MONEY, EX-16 E

CHANGING YOUR TOMORROW

Website: www.odmegroup.org Email: info@odmps.org Toll Free: **1800 120 2316**

Sishu Vihar, Infocity Road, Patia, Bhubaneswar- 751024

LEARNING OBJECTIVE



 Enable the students to understand how to subtract the money.

SUBTRACTION OF MONEY

EDUCATIONAL GROUP

Changing your Tomorrow

EXAMPLES: 1 Subtract ₹ 5.25 from ₹ 75.50

| ₹ | p |
|-------|----|
| 75 | 50 |
| 5 | 25 |
| 70 | 25 |



METHOD

Step 1: Write given amounts below rupees and paise columns.

Step 2: Subtract the paise first 50 - 25 = 25 p.

Now write 25 under the paise column.

Step 3: Now subtract the rupees

Write 70 under the rupee column now.



SUBTRACTION OF MONEY



EXAMPLES: 2 Subtract ₹ 62.25 and ₹ 97.00.

METHOD

Step 1: Write the given amounts in rupees and paise column.

Step 2: Subtract the paise first but we cannot subtract as 25 > 0.

Therefore we will borrow ₹ 1 from 97 rupees.

$$(1 = 100 p) 1 + 0 p = 100 p$$

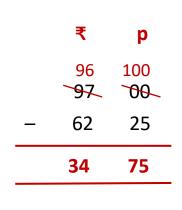
Step 3: Now subtract 25 p from 100 p

$$100 - 25 = 75 p$$

We will write 75 p under paise column.

Step 4: As ₹ 1 is borrowed from 97, so now the rupees left are ₹ 96, now subtract 62 from 96.

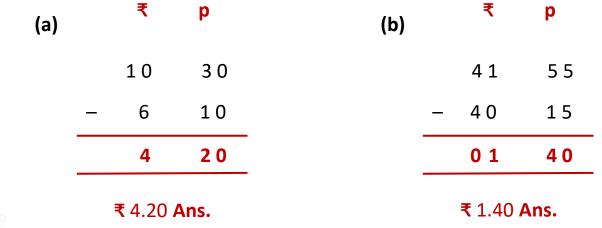
We will write ₹ 34 p under rupees column.





₹ 34.75 **Ans.**

EXERCISE: 16(E)





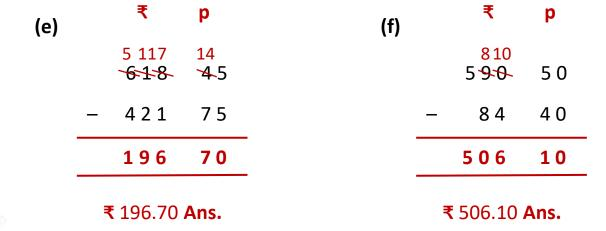


EXERCISE: 16(E)





EXERCISE: 16(E)







EXERCISE: 16(E) 1. Subtract the following.



| (g) | ₹ | р | (h) | | ₹ | р |
|-----|--------------------|------|-----|---|----------------------|-----|
| | 3 1216 4 3 6 4 | 3 5 | | | 6 13 7 7 3 | 4 5 |
| | - 2482 | 0 5 | | _ | 3 4 8 | 0 0 |
| | 1 8 8 2 | 3 0 | | | 4 2 5 | 4 5 |
| | ₹ 1882.30 Δ | ins. | | | ₹ 425.45 Δ | ns. |



EXERCISE: 16(E)



2. Subtract the following.

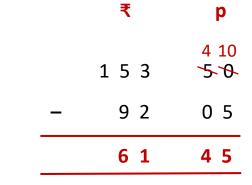
7 5

p

₹ 61.45

₹

| | (b) | ₹ 153.50 - ₹ 92.05 | = |
|--|-----|---------------------------|---|
| | | | |



EXERCISE: 16(E)

EDUCATIONAL GROUP

Changing your Tomorrow

| | | | | | ₹ | р |
|-----|---------------------|---|----------|------------|---------------|-----|
| | | | | | 7 10 8 0 8 | 7 5 |
| (c) | ₹ 808.75 – ₹ 582.15 | = | ₹ 226.60 | . <u>-</u> | 5 8 2 | 1 5 |
| | | | | | 226 | 6 0 |





HOME ASSIGNMENT:

Complete Exercise – 16 E in your note book.

LEARNING OUTCOME:



Students are able to understand how to subtract the money.



THANKING YOU ODM EDUCATIONAL GROUP