

SESSION: 14

CLASS: I

SUBJECT: EVS

CHAPTER NUMBER: 12

CHAPTER NAME: RULES FOR SAFETY

SUBTOPIC: INTRODUCTION OF THE CHAPTER,

SAFETY AT HOME.

CHANGING YOUR TOMORROW

Website: www.odmegroup.org Email: info@odmps.org Toll Free: **1800 120 2316**

Sishu Vihar, Infocity Road, Patia, Bhubaneswar- 751024

LEARNING OBJECTIVE:



> Students will be able to know about the safety rules they should follow at home.



Story time



"There was a boy whose name was Jack. He never listens anything told by his parents not even follow any instruction given by them. His parents were working in different places. Most of the times he spends his days alone at home after his school. He watched cartoons as much time he wants. He never follows the rules for safety at home. He jumped up on stairs and on bed as well. One day as always, he came from school and took a bath, then with the wet legs he jumped on stairs and suddenly he fell down from stairs. His left leg was fractured. With a lot of pain, he cried a lot but no one was there to wake him up. After sometime his mother came from office and saw him. She took him to the hospital. From that day Jack realised his mistakes and said sorry to his parents. He learned a lesson. After that Jack always follows the safety rules".








There are rules that we must follow for our safety.

* We must follow these rules at home and outside.



We can be safe and avoid getting hurt by being careful.







★ At home

EDUCATIONAL GROUP

1. Do not play with fire.










2. Do not play with sharp things.








3. Do not put your fingers in an open socket.









CW Dt.

SUMMARY

SAFETY RULES AT HOME

- ✓ Do not play with fire.
- ✓ Do not play with sharp things like knives and scissors.
- ✓ We should always sharpen our pencils with a sharpener not with a knife or a blade.
- ✓ Do not put your fingers in an open socket.





Activity

Say "Yes" or "No".

- 1. You should play with the fire. No
- 2. You should always sharp the pencil with a sharpener. Yes
- 3. You should not put your fingers into an open socket. Yes
- 4. You must play with a knife. No
- 5. You should take the help of a grown-up if you want to light a candle.





LEARNING OUTCOME:



Students are able to learn about the safety rules they should follow at home.



THANKING YOU ODM EDUCATIONAL GROUP