

**SESSION: 1** 

**CLASS: I** 

**SUBJECT: EVS** 

**CHAPTER NUMBER:2** 

**CHAPTER NAME: MY BODY** 

SUB TOPIC: ACTIVITY- RHYMES ON MY BODY,

**KNOW YOUR BODY PARTS** 

**CHANGING YOUR TOMORROW** 

Website: www.odmegroup.org

Email: info@odmps.org

Toll Free: **1800 120 2316** 

Sishu Vihar, Infocity Road, Patia, Bhubaneswar- 751024

#### **LEARNING OBJECTIVE:**



To enable the learner to know about the name of different parts of their bodies.

#### **RHYMES ON MY BODY**



#### **TEN LITTLE FINGERS**

Ten little fingers

Ten little toes, (2)



Two little ears,



And one little nose.



#### Two little eyes,







That shine so bright,





To "kiss" mama





#### Think of the things that you do in a day-















### You paint









## Do you know who helps us to do all the activities?

Yes, it is our body.







#### Let's know my body



This is my head

This is my neck





This is my face







These are my shoulders



This is my hand











This is my chest

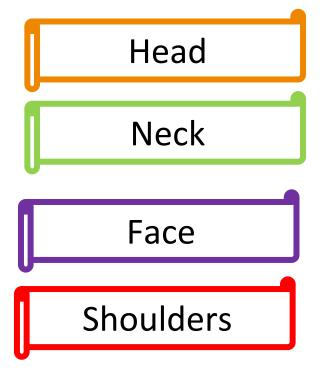
This is my stomach

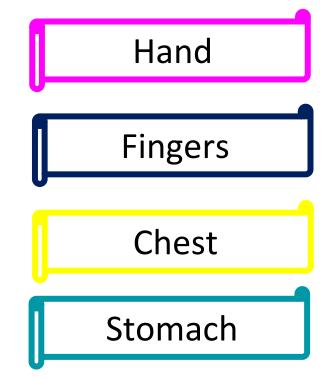




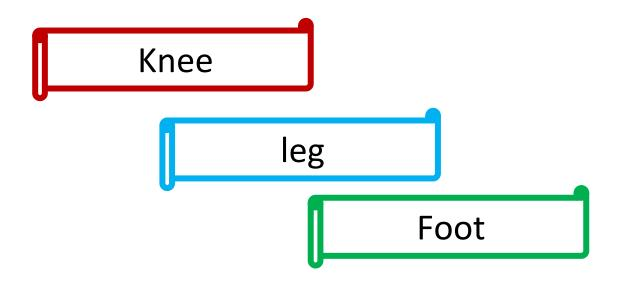
#### Parts of my body















EDUCATIONAL GROUP

- > I have one head.
- > I have one face.
- > I have one neck.
- > I have two shoulders.
- > I have two hands.
- > I have one chest.
- ➤ I have one stomach.
- ➤ I have two legs.
- I have two knees.
- > I have two feet.





#### Where are these?

- 1. Show me your knee?
- 2. Show me your stomach?
- 3. Show me your chest?
- 4. Show me your foot?



#### **HOME ASSIGNMENT:**



Paste the picture of the body of a boy or a girl in your scrapbook.

#### **LEARNING OUTCOME:**



The learners will be able to know the name of different parts of their bodies.



# THANKING YOU ODM EDUCATIONAL GROUP