

SESSION : 3 CLASS : II SUBJECT : ENGLISH CHAPTER NUMBER: 4 CHAPTER NAME : SING A MATH RHYME SUBTOPIC : GRAMMAR JUNCTION

CHANGING YOUR TOMORROW

Website: www.odmegroup.org Email: info@odmps.org

Toll Free: 1800 120 2316

Sishu Vihar, Infocity Road, Patia, Bhubaneswar-751024

LEARNING OBJECTIVE :

□ Students will be able to understand the concept of present tense and its use.



HOME ASSIGNMENT

Extra Questions-

Fill in the blanks with correct word:

a. We should not <u>waste</u> food. (waste / waist)

b. She has silky <u>hair</u>. (hare / hair)

c. I like to <u>write</u> stories. (right / write)

d. The car's **brake** failed. (break / brake)

e. It is easy to solve the math <u>sum</u>. (sum / some)





Look at these pictures and say what is happening:







The girl **plays** with toys.



The children laugh.

The sun **rises** in the east.




I **brush** my teeth everyday.

The bird **flies**.

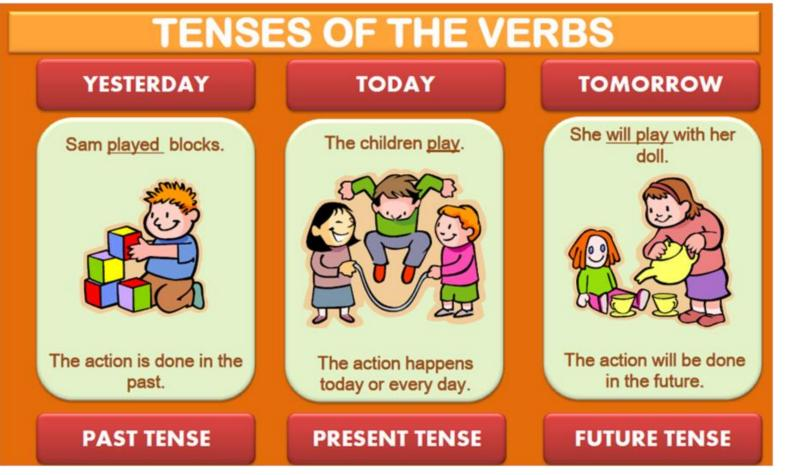
















The sentences that tell us about actions that are happening in the present are in present tense.

Examples:





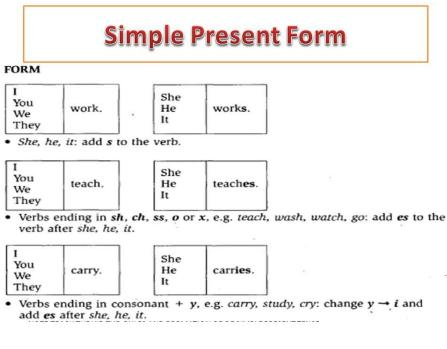
Harshit gets up early.

Butterflies **flutter** beautifully.



We add -s or -es to verbs in present tense when we use them with he, she, it, or a singular noun.

We do not add anything to verbs with I, you, we, they or plural nouns.





Examples:

We add -s or -es to verbs in present tense when we use them with he, she, it, or a singular noun.

We do not add anything to verbs with I, you, we, they or plural nouns.





Butterflies flutter beautifully

The girl **plays** with toys.

LEARNING OUTCOME:

Students get knowledge about present tense and its use. They can frame sentences using present tense.



THANKING YOU ODM EDUCATIONAL GROUP

