

SESSION: 15

CLASS: II

SUBJECT : ENGLISH CHAPTER NUMBER: 7

CHAPTER NAME: THIS, THAT, THESE, THOSE SUBTOPIC: EXPLANATION AND EXERCISE 1

**CHANGING YOUR TOMORROW** 

Website: www.odmegroup.org

Email: info@odmps.org

Toll Free: **1800 120 2316** 

Sishu Vihar, Infocity Road, Patia, Bhubaneswar- 751024

#### **LEARNING OBJECTIVE:**



The students will learn about the concept of this, that, these, those and how they are used in different sentences.





# Fill in the blanks with is, am, are, was, were, has, have, had:

- 1. What <u>were</u> you doing at 7 o' clock in the morning?
- 2. I <u>was</u> sleeping when the telephone rang.
- 3. She \_\_\_\_is \_\_\_ working in the garden now.
- 4. Rita <u>has</u> a pet dog.
- 5. I <u>had</u> a strange experience yesterday.
- 6. I have so much work to do now.






# Activity Let's do fun with crayons!





This is a flower vase.



These are butterflies.






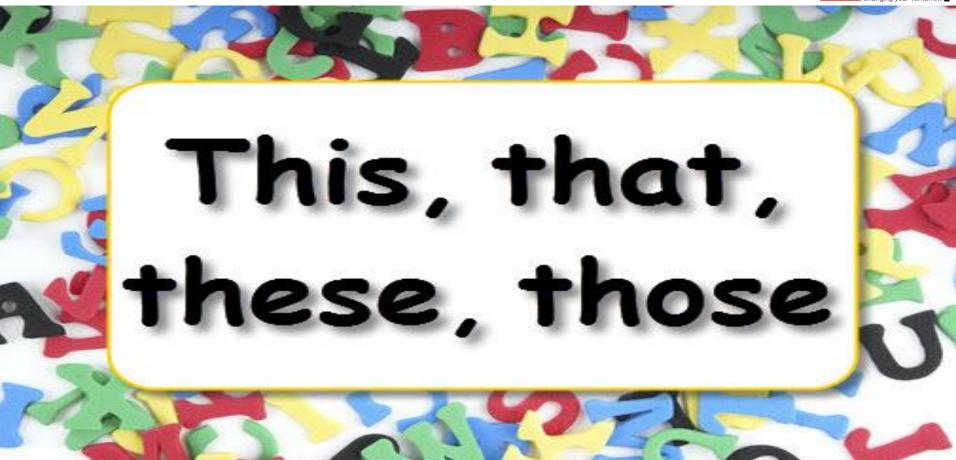


Those are trees.









### This, That, These, Those



The words this, that, these, those help us talk about particular people or things. They are usually followed by a naming word in a sentence.



#### This:

'This' is used for only singular noun near us.

# Example:



### That:

'That' is used for only singular noun far from us.

# Example:







#### These:

EDUCATIONAL GROUP

'These' is used for plural nouns near us.

# Example:



# Those:

'Those' is used for only plural nouns far from us.

# Example:





Those are footballs.




#### **Oral Exercises**












#### **Oral Exercises**













#### Pg no: 33



#### 1. Look at the picture and fill in the blanks with this or that:

flower vase





**That** 

(c)





#### **LEARNING OUTCOME:**



Students are able to define this, that, these and those. They can write sentences using this, that, these, those.



# THANKING YOU ODM EDUCATIONAL GROUP