

SESSION: 9 CLASS: V

SUBJECT: MATHEMATICS

CHAPTER NUMBER: 3

CHAPTER NAME: INTERNATIONAL NUMBER SYSTEM SUBTOPIC: INTERNATIONAL PLACE VALUE CHART

EXERCISE-3 Q.NO.1

CHANGING YOUR TOMORROW

Website: www.odmegroup.org Email: info@odmps.org Toll Free: **1800 120 2316**Sishu Vihar, Infocity Road, Patia, Bhubaneswar- 751024

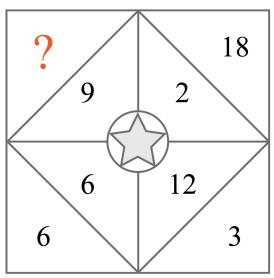
LEARNING OBJECTIVE

Students will be able to understand the international number system and represent the numbers in a place value chart.

Also will be able to write the numeral and number name shown on the abacus.



IQ Puzzle 1 Which number is missing?



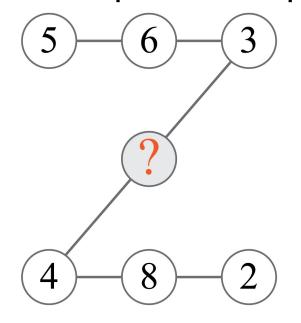


Answer: 4
Each number pair multiplies to 36.



IQ Puzzle 2

Which number completes the pattern?





Trick: Each row of numbers adds up to 14.





International Number System

Another form of place-value system is the International System of Numeration. In this system, the periods are: Ones, Thousands and Millions. In the International place-value chart, we group digits of the number in periods of three digits each or we can say that each period has 3 places. Look at the international place-value chart to understand this better:



International place-value chart

In Indian number system we have lakhs, crores etc.as periods.In international number system, instead of lakh anad crore, we have million, billion etc.Thus

	Indian System	International System
6-digit numbers	1 lakh = 1,00,000	100 thousand = 100,000
7-digit numbers	10 lakh = 10,00,000	1 million = 1,000,000
8-digit numbers	1 crore = 1,00,00,000	10 million = 10,000,000
9-digit numbers	10 crore = 10,00,00,000	100 million = 100,000,000
10-digit numbers	100 crore = 100,00,00,000	1000 million or 1 billion = 1,000,000,000

Place-value chart according to the International system

Periods	Millions Period			Thousands Periods			Ones Period		
Places	Hundred Millions	Ten Millions	Millions	Hundred Thousands	Ten Thousands	Thousands	Hundreds	Tens	Ones
Place values	100,000,000	10,000,000	1,000,000	100,000	10,000	1,000	100	10	_
Digits	9-digits	8-digits	7-digits	6-digits	5-digits	4-digits	3-digits	2-digits	1-digits

International place-value chart

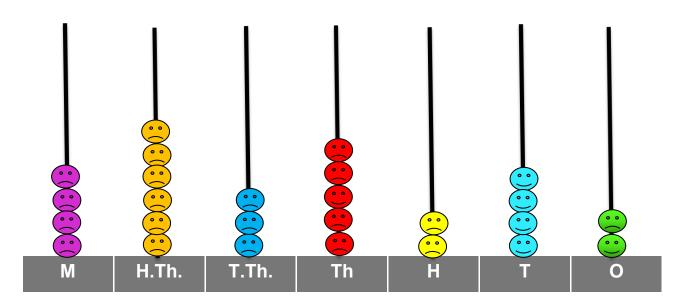
An 8-digit number begins at ten million place.

A 9-digit number begins at the hundred millions place.

To represent an eight 8 or a 9-digit number a place-value chart is divided into three periods.



EXAMPLES: Write in the International system of numeral and the number name that each diagram represents.



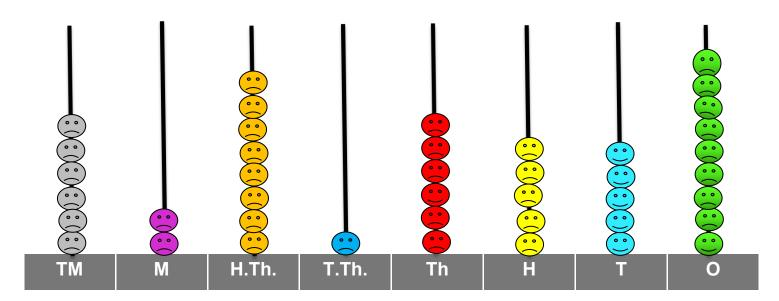
Numeral: 4,635,242

Number Name: Four million six hundred thirty five thousand two

hundred forty two.



EXAMPLES: Write in the International system of numeral and the number name that each diagram represents.



Numeral: 62,816,559

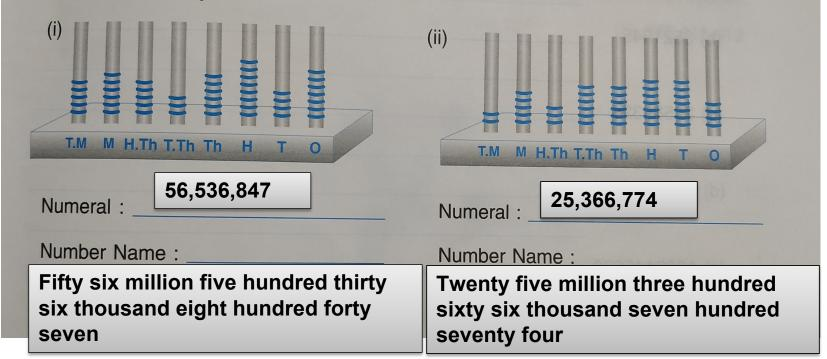
Number Name: Sixty two million eight hundred sixteen thousand

five hundred fifty nine.



EXERCISE - 3

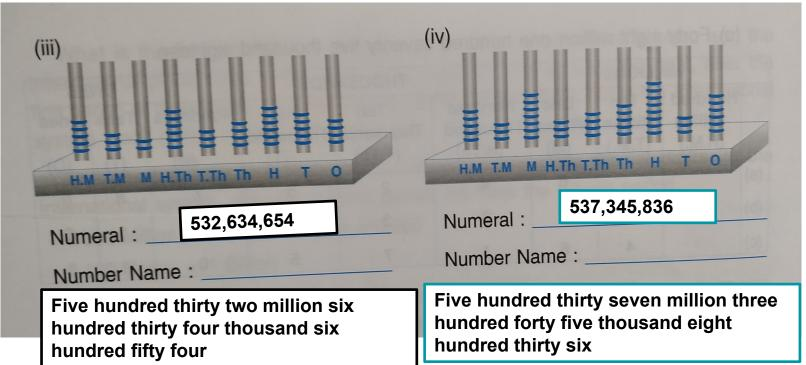
1. Write the numeral and number name each diagram (abacus) represents in international system.





EXERCISE - 3

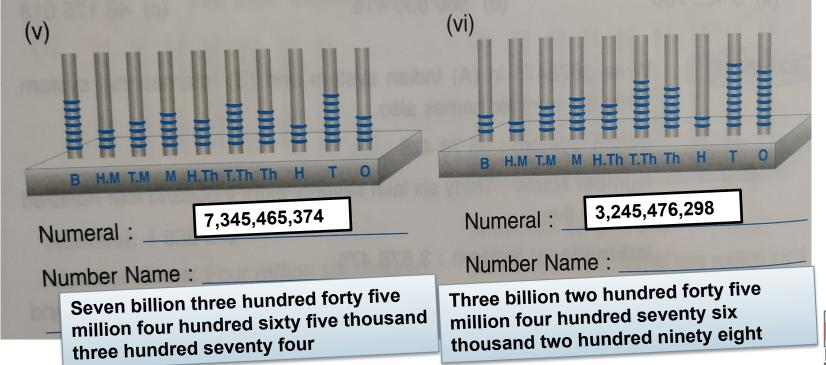
1. Write the numeral and number name each diagram (abacus) represents in international system.





EXERCISE - 3

1. Write the numeral and number name each diagram (abacus) represents in international system.





HOME ASSIGNMENT

Complete Exercise 3 Q No. 1 in the notebook



LEARNING OBJECTIVE

- # Students are able to represent the numbers in a place value chart as per the international place value chart.
- # And students can write the numeral and number name shown on the abacus according to the international number system.



THANKING YOU ODM EDUCATIONAL GROUP

