

SESSION: 9

CLASS: I

SUBJECT: MATHEMATICS

CHAPTER NUMBER:2

CHAPTER NAME : REVISION OF NUMBERS

SUBTOPIC: WRITING NUMBERS IN FIGURES

CHANGING YOUR TOMORROW

Website: www.odmegroup.org Email: info@odmps.org Toll Free: **1800 120 2316**Sishu Vihar, Infocity Road, Patia, Bhubaneswar- 751024

LEARNING OBJECTIVE:

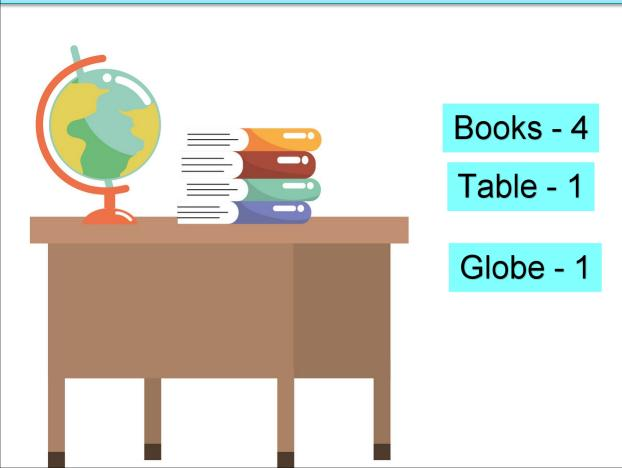
Enable the students to read and write number names in figures.



LET'S LEARN MORE ABOUT NUMBER NAMES



This is Bhola's Study room. Write the number of items you see in figures.



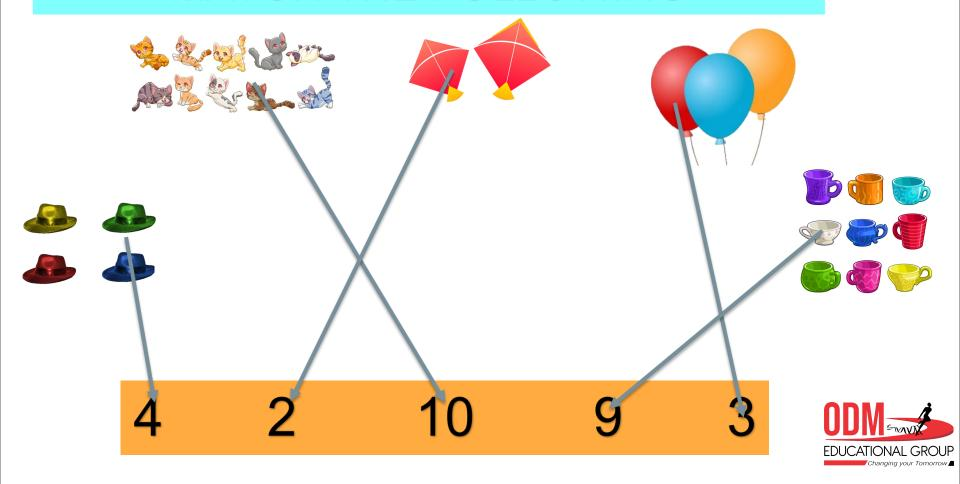




This is Bhola's farm house. Write the number of each animal you see.

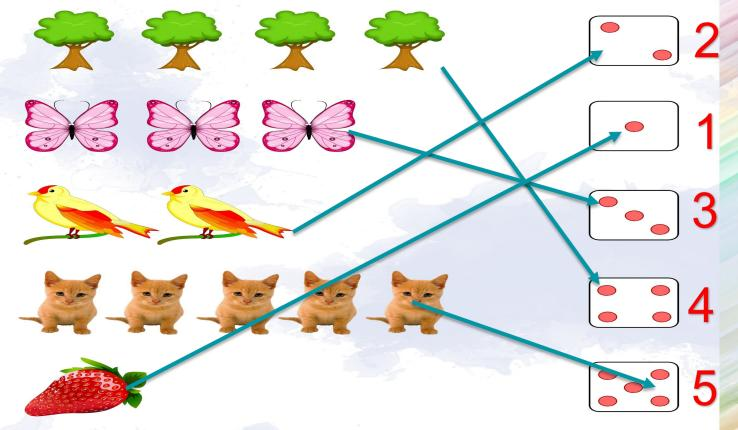


MATCH THE FOLLOWING




Matching Numbers

Match each set of object with the correct dice by drawing a line. Write the Number





Circle the correct number





c.work/Date

```
Write in figures:
1. Seventy eight
```

- 2. Fifty 50
- 3. Sixty six 66
- 4. Eighty nine 89
- 5. Forty two 42
- 6. Eighty three 83
- 7. Eight
- 8. Forty eight /
- 9. Ninety 9



Date:-/04/21

SUB	HOME ASSIGNMENT
Mathematics	Practice book page 16



LEARNING OUTCOME:

The learner is able to read and write numbers to the given number names.



THANKING YOU ODM EDUCATIONAL GROUP

