

SESSION: 3

CLASS: I

SUBJECT: MATHEMATICS

CHAPTER NUMBER:2

CHAPTER NAME : REVISION OF NUMBERS

SUBTOPIC: CONCEPT OF ZERO

CHANGING YOUR TOMORROW

Website: www.odmegroup.org Email: info@odmps.org Toll Free: **1800 120 2316**Sishu Vihar, Infocity Road, Patia, Bhubaneswar- 751024

LEARNING OBJECTIVE:


Students will be able to identify the number zero, identify groups with zero objects and represent the number zero.



LET'S LEARN ABOUT ZERO



WHAT IS ZERO?




Hey kids! Do you know who am I? I am zero. Zero means nothing



LET'S KNOW MORE ABOUT ZERO

Today chutki comes to collect apples

We can say zero apples left on the tree and Chutki collected them.





EXAMPLE 2







EXAMPLE 3

How many lollipops left?

6 5 4 3 2 1

0



FIND THE NUMBER OF ZEROS

4	3	0	7	8	0
0	7	8	0	2	9
5	1	0	6	3	0
6	0	2	8	0	4
0	2	3	0	5	6

1 5 6 10



ACTIVITY

TICK THE ZERO







CIRCLE THE OBJECTS WHICH SHOWS ZERO
















WRITE A BIG ZERO IN YOUR MATHS NOTE BOOK



ZERO



LEARNING OUTCOME:

The learner is able to identify, recognize and write zero by identifying objects and numbers as well.



THANKING YOU ODM EDUCATIONAL GROUP

