

WELCOME TO ECONOMICS

CLASS

SUBJECT: ECONOMICS

STD-IX

PERIOD-3 & 4

TOPIC-POVERTY AS A CHALLENGE

SUB-TOPIC-Poverty line & Poverty Estimates and vulnerable

groups

CHANGING YOUR TOMORROW

Website: www.odmegroup.org

Email: info@odmps.org

Toll Free: 1800 120 2316

Sishu Vihar, Infocity Road, Patia, Bhubaneswar-751024

EDUCATIONAL GROUP

WHAT WE EXPECT TO LEARN?

- 1. The students will come to know the concept of poverty line
- They will be able to know the Minimum subsistence level required for survival.
- They will also understand how much consumption/income level is decided by the government of India.
- 4. The students will be able to know the vulnerable groups of the society on the basis of their economical and social background.

RECAPITULATION OF THE PREVIOUS CLASS



- Define social exclusion.
- 2. What do you mean by vulnerability?
- 3. Who all are vulnerable to poverty at the time of disaster?
- 4. At what time the rich people also come under the vulnerability of poverty?
- 5. What are the thoughts of Mahatma Gandhi about free Independent India?
- 6. How do Social scientists see poverty?

What is Poverty Line

EDUCATIONAL GROUP

Poverty Line is the estimated minimum level of income needed to secure the necessities of life.









 A person is considered poor if his or her income or consumption level falls below a given "minimum level" EDUCATIONAL GROUP

Changing your Tomorrow

- necessary to fulfill basic needs.
- Poverty line varies with time and place
- For the year 2011-12 the poverty line for a person was fixed at Rs.816 per month for rural areas and Rs. 1000 for the urban areas.
- The accepted calorie requirement in India is 2400 calories in rural areas and 2100 calories in urban areas per person per day.
- The poverty line is estimated periodically by conducting sample surveys by the National Sample Survey Organization. (NSSO)

To The Point

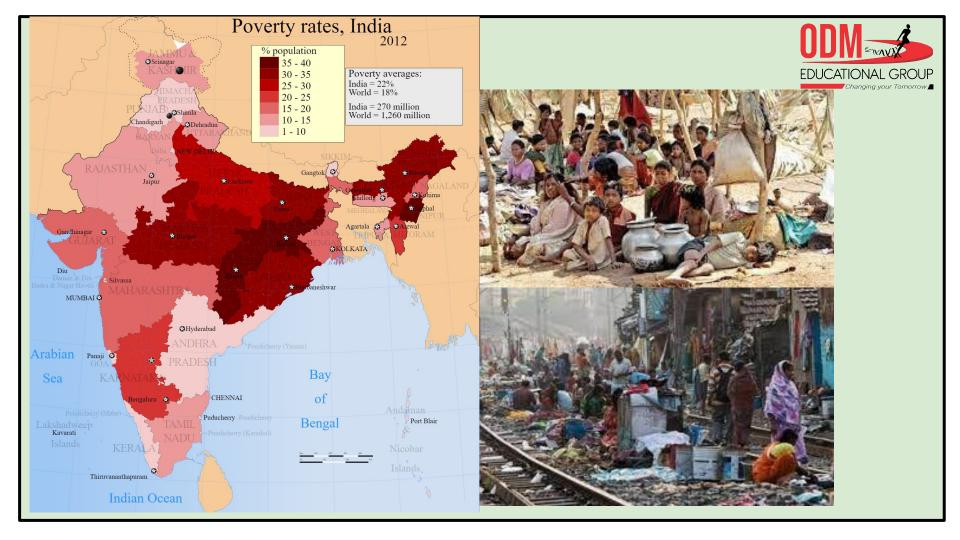
Poverty Estimation in India



A common method used to estimate poverty in India is based on the income or consumption levels and if the income or consumption falls below a given minimum level, then the household is said to be Below the Poverty Line (BPL).







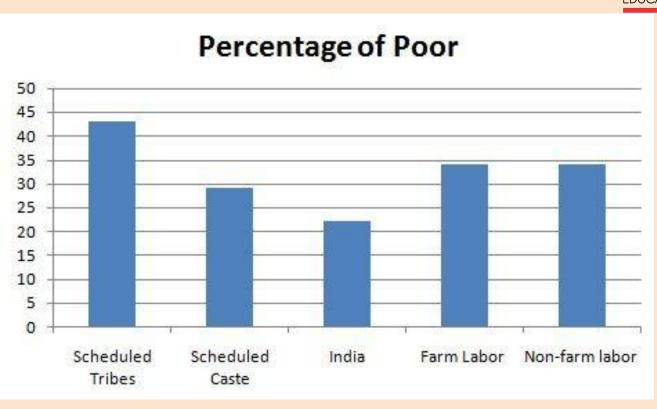
ESTIMATES OF POVERTY IN INDIA



	POVERTY RATIO IN %			POOR IN MILLIONS		
V						
YEAR	RURAL	URBAN	TOTAL	RURAL	URBAN	TOTAL
1993-94	50.1	31.8	44.3	328.6	74.5	403.7
2004-05	41.8	25.7	37.2	326.3	80.8	407.1
2011-12	25.7	13.7	21.9	216.5	52.8	269.3

VULNERABLE GROUPS







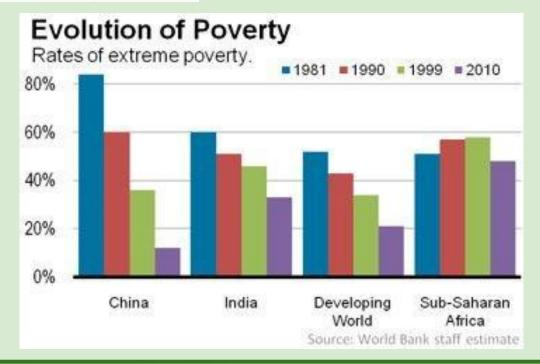
POVERTY IN INDIA 2011-12: MOST VULNERABLE GROUP				
SCHEDULED TRIBE	43			
SCHEDULED CASTE	29			
INDIA	22			
FARM LABOUR	40			
CASUAL LABOUR	33			

Poorest of the poor in the family- Women, elderly people and female infants

Home assignment

ODN STANKED EDUCATIONAL GROUP

- 1. Exercise question no. 1, 2, 3 and
- ⁵ ²Let's Discuss page no.33





ODM EDUCATIONAL GROUP