

SESSION:7

CLASS: I

SUBJECT: COMPUTER

CHAPTER NUMBER:6

CHAPTER NAME : USING MOUSE

SUBTOPIC: USING THE MOUSE BUTTONS-DRAG AND DROP ACTIVITY

PAGE-47

CHANGING YOUR TOMORROW

Website: www.odmegroup.org

Email: info@odmps.org

Toll Free: **1800 120 2316**

Sishu Vihar, Infocity Road, Patia, Bhubaneswar- 751024

LEARNING OBJECTIVE:



To enable learners about mouse by doing activity.

Recapitulation Using the mouse buttons

EDUCATIONAL GROUP

Pressing the mouse button once is called clicking



Double click:

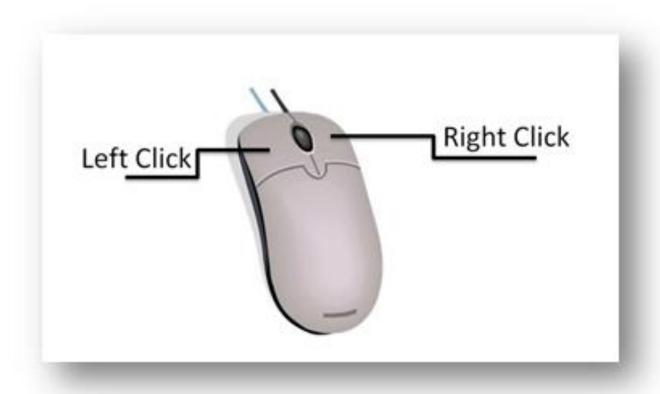
- EDUCATIONAL GROUP
- Pressing the left mouse button twice quickly is called Double click.
- It makes two click sounds and opens an item.



Right click:

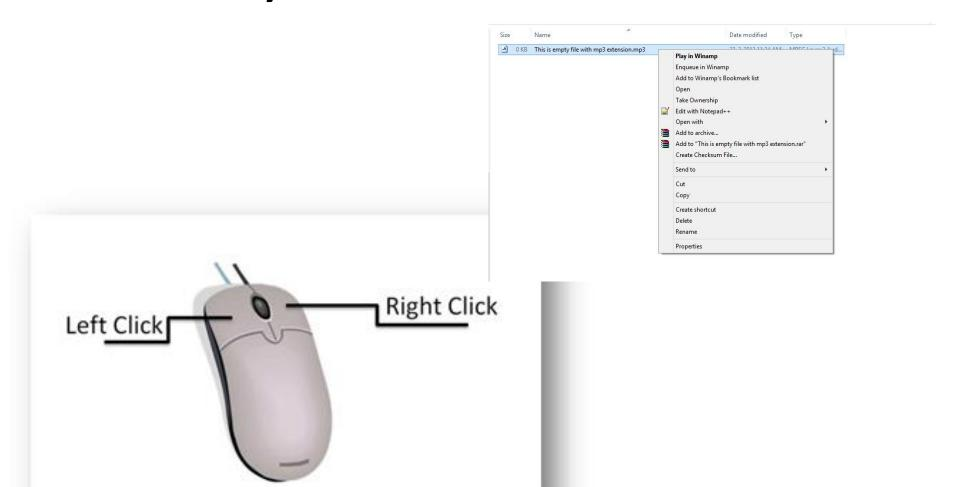


- Pressing and releasing the right mouse button once is called Right click.
- It will show you list of commands on the monitor.



Right click:

- EDUCATIONAL GROUP
- Pressing and releasing the right mouse button once is called Right click.
- It will show you list of commands on the monitor.

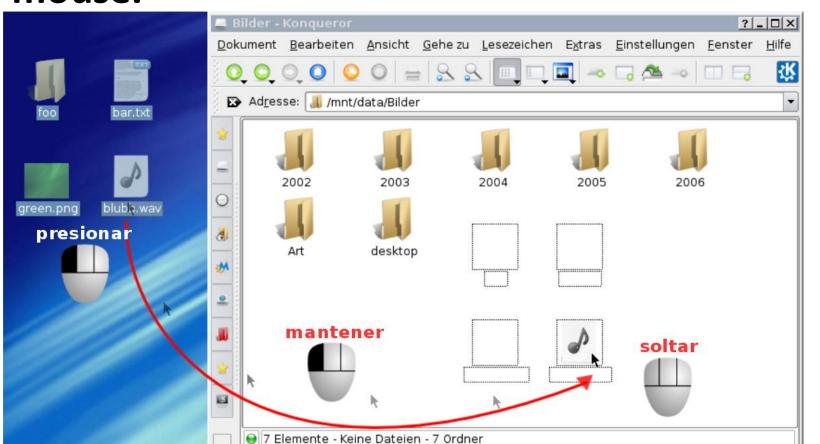


CW



Drag and Drop:

Drag and drop is used to move an item from one place to another on the monitor by the help of mouse.



Activity page-47

EDUCATIONAL GROUP

Circle the parts of a mouse and its function using the help box.

	P	L	Α	Υ	G	Α	M	E
	0	В	C	J	Y	S	F	S
	ı	D	С	W	X	M	Z	E
	N	K	L	D	R	Α	W	L
4	I	Α	I	L) I	L	0	E
	E	G	С	Н	Т	L	S	С
	R	R	K	Р	F	Α	S	T

Play game
Pointer
Click
Select
Fast
Draw
Tail
Small

Who am I?











- 1. I am used to point at items shown on the monitor.

 Mouse
- 2. I show photos, games, and movies on my screen.

 Monitor
- 3. I help you to type on a computer. Keyboard
- 4. I can help you take print out on paper. Printer
- 5. I am the brain of a computer. CPU



Game:

https://wordwall.net/resource/19596057/mouse

LEARNING OUTCOME:



Learners will able to know about mouse through different activies.



THANKING YOU ODM EDUCATIONAL GROUP

