

**SESSION: 7** 

**CLASS: I** 

**SUBJECT: MATHEMATICS** 

**CHAPTER NUMBER:6** 

**CHAPTER NAME : ADDITION** 

**SUBTOPIC: 6.6 ADDITION OF TWO 3-DIGIT NUMBERS** 

(WITH CARRY OVER)

CHANGING YOUR TOMORROW

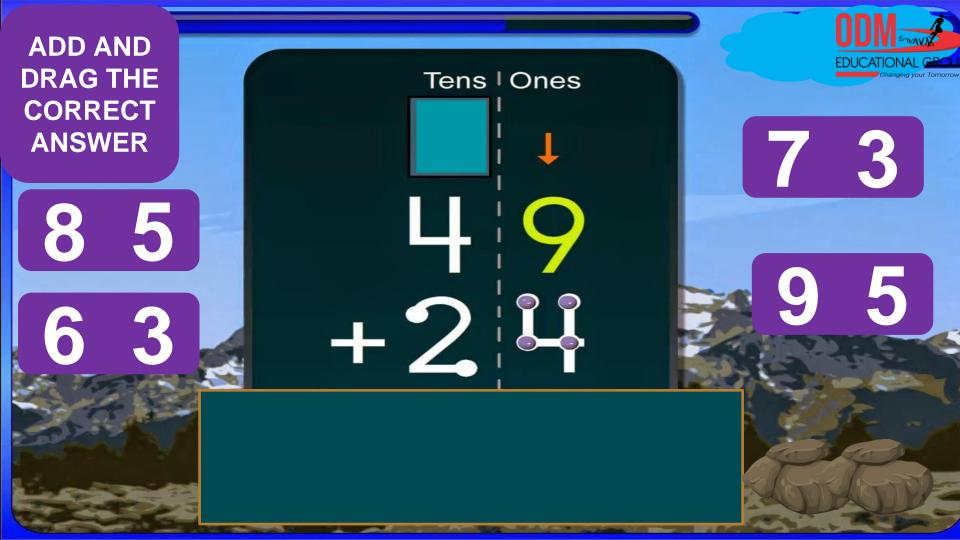
Website: www.odmegroup.org Email: info@odmps.org Toll Free: **1800 120 2316** 

Sishu Vihar, Infocity Road, Patia, Bhubaneswar- 751024



# LET'S HAVE A QUICK RECAP

# ADD AND CHOOSE THE CORRECT OPTICALLY 98 51 76 88



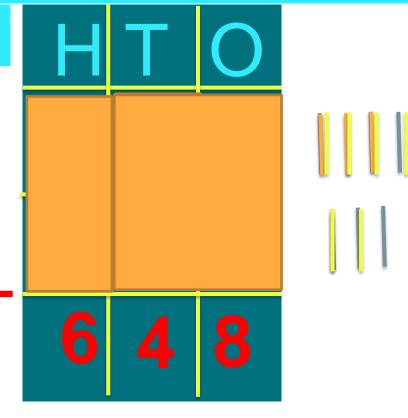
#### ADDITION OF TWO 3-DIGIT NUMBERS (WITHOUT CARRY OUT)



Step 1- add the ones place digits and write the sum in ones column

Step 2- Add the tens place digits and write the sum in tens column

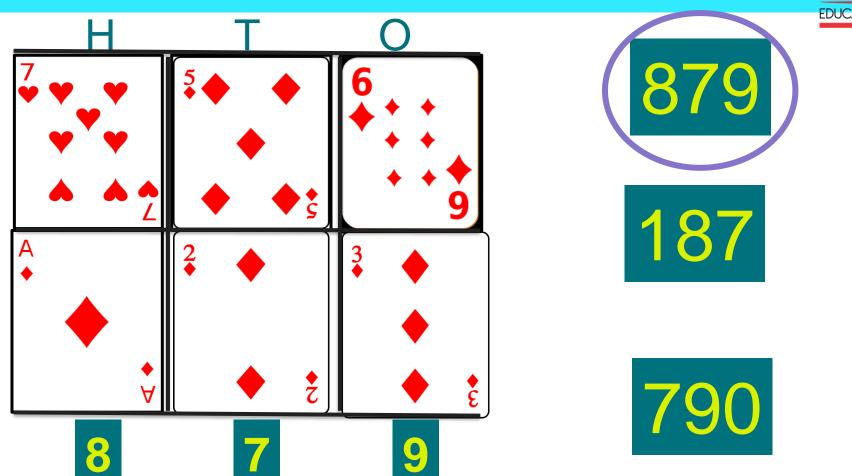
Step 3- Now add hundreds place digits and write the sum in hundreds column



COVER ONES
AND TENS
PLACE AND
DRAW LINES
FOR
HUNDREDS
PLACE
DIGITS

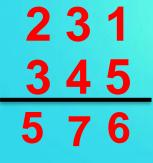
So, 435 + 213 = 648

#### ADD AND CIRCLE THE CORRECT ANSWERS



#### ADD AND HELP KITTY TO REACH THE CORRECT RUNCKS









**EDUCATIONAL GROUP** 

### c.w Do in Maths Note Book (copy)



## Exercise

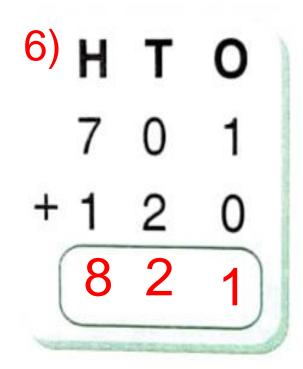
#### Add the following:

- 1) **H T O**3 4 2
  + 2 1 0
  5 5 2
- 2) **H T O**4 3 7
  + 2 6 1
  6 9 8

3) **H T O**3 7 5
+ 2 1 0
5 8 5

# c.w Do in Maths Note Book (copy)







SUB	HOME ASSIGNMENT
Mathematics	Practice book page 54 (Any 5 sums)

#### **LEARNING OUTCOME:**



The learners are now able to add different 3 - digit numbers by using different methods.



# THANKING YOU ODM EDUCATIONAL GROUP